













Disclaimer

"Presentation"), This presentation the accompanying slides (the which prepared by have and been Vedant Fashions Limited (the "Company"), have been prepared solely for information purposes and do not constitute any offer, recommendation or invitation to purchase or subscribe for any securities, and shall not form the basis or be relied on in connection with any contract or binding commitment whatsoever. No offering of securities of the Company will be made except by means of a statutory offering document containing detailed information about the Company.

This Presentation has been prepared by the Company based on information and data which the Company considers reliable, but the Company makes no representation or warranty, express or implied, whatsoever, and no reliance shall be placed on, the truth, accuracy, completeness, fairness and reasonableness of the contents of this Presentation. This Presentation may not be all inclusive and may not contain all of the information that you may consider material. Any liability in respect of the contents of, or any omission from, this Presentation is expressly excluded.

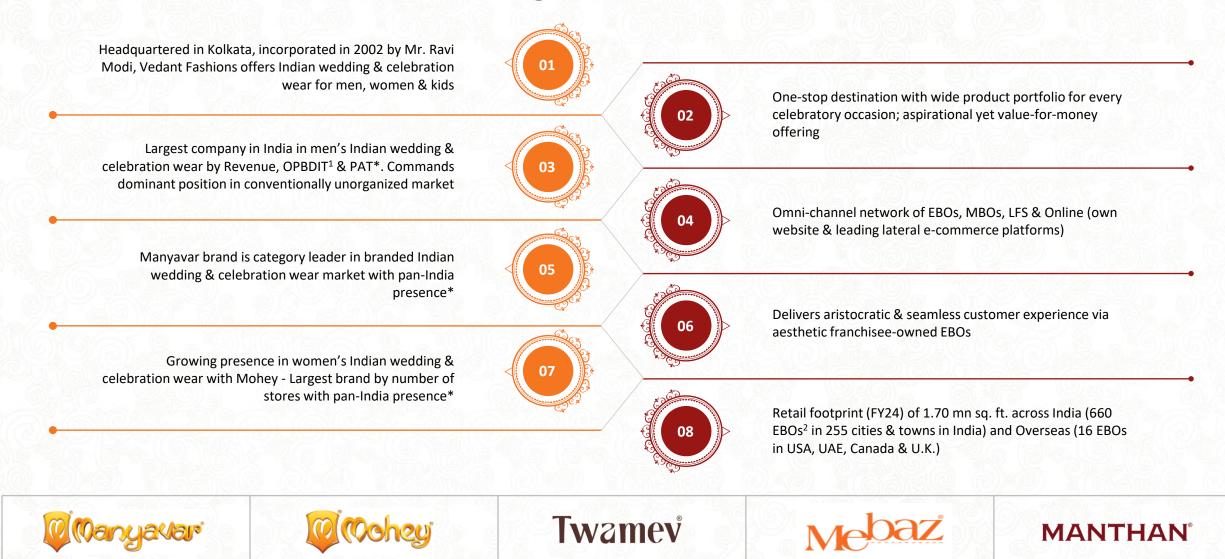
Certain matters discussed in this Presentation may contain statements regarding the Company's market opportunity and business prospects that are individually and collectively forward-looking statements. Such forward-looking statements are not guarantees of future performance and are subject to known and unknown risks, uncertainties and assumptions that are difficult to predict. These risks and uncertainties include, but are not limited to, the performance of the Indian economy and of the economies of various international markets, the performance of the industry in India and world-wide, competition, the company's ability to successfully implement its strategy, the Company's future levels of growth and expansion, technological implementation, changes and advancements, changes in revenue, income or cash flows, the Company's market preferences and its exposure to market risks, as well as other risks. The Company's actual results, levels of activity, performance or achievements could differ materially and adversely from results expressed in or implied by this Presentation. The Company assumes no obligation to update any forward-looking information contained in this Presentation. Any forward-looking statements and projections made by third parties included in this Presentation are not adopted by the Company and the Company is not responsible for such third-party statements and projections. All Maps used in the presentation are not to scale. All data, information, and maps are provided "as is" without warranty or any representation of accuracy, timeliness or completeness.



About Vedant Fashions

Introduction to Vedant Fashions

Indian Wedding and Celebration Wear Brands

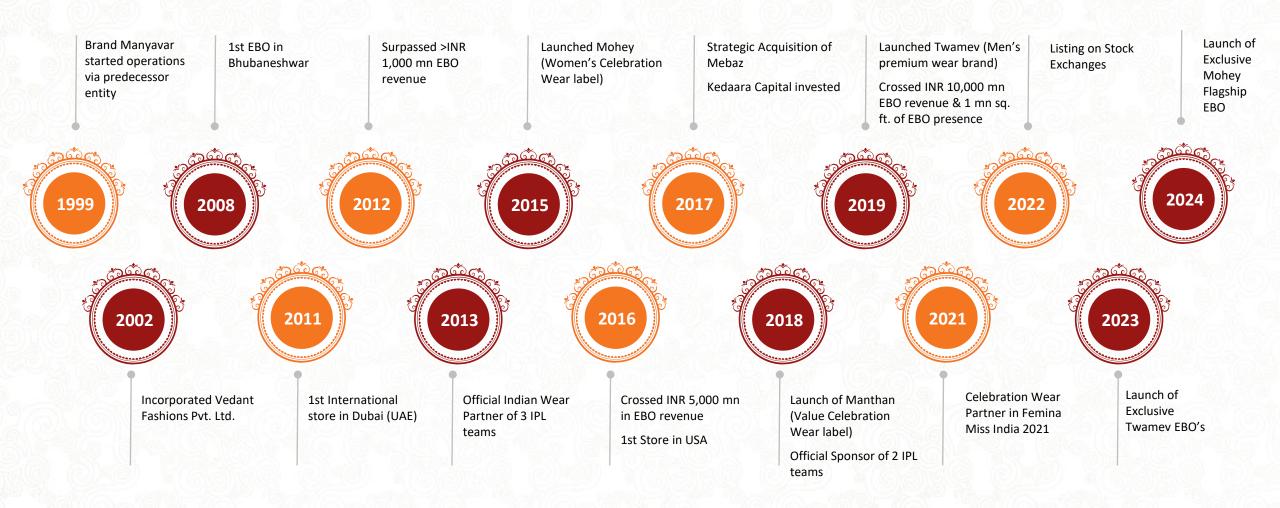


Source: *Crisil Report; As of FY20 (latest available); Note: (1) OPBDIT is Operating profit before depreciation, interest & tax; (2) Includes 127 shop-in-shops (SIS)

Vedant Fashions Limited • 4

What makes Manyavar Special







Key Investment Highlights/ Our Strengths

Large & growing Indian wedding & celebration wear market driven by an increased spending on such wear	Market leader in Indian celebration wear market with diversified brand portfolio across value spectrum for entire family	Unique business model combining asset-light brand play along with seamless purchase experience; no end of season sales/ discounts for Manyavar brand
Attractive marketing initiatives of creating connections through emotions	Widespread pan-India multi- channel presence through EBO network with scalable franchisee model	Technology-based supply chain network with strong processes in place
Experienced & professional leadership team	Experienced Board of Directors aided by professional partners	Strong growth trajectory with industry leading margins, return metrics & healthy cash generation



Diversified Brand Portfolio Catering to Aspirations of Entire Family

Brands	Year	Target Group	Price Spectrum	Distribution	Product Portfolio	Kay Attributes
(Manyavar	1999 ¹	Men, Boys	Mid - Premium	EBOs, MBOs, LFS, E-commerce	Men: Kurta, Indo-western, Sherwani, jacket, accessories Kids: Kurta set, jacket set, Indo-western, accessories	 Category leader in branded Indian wedding & celebration wear market with a pan-India presence* No end of season sales or discounts for Manyavar brand
O Ochey	2015	Women	Mid - Premium	EBOs & E- commerce	 Lehenga Saree Skirt Top Gown Salwar Suit Accessories 	 Largest brand by number of stores, with pan-India presence focusing women's Indian wedding & celebration wear* Benefit from Manyavar's leadership position & pan-India EBO footprint Celebrity brand ambassador & campaigns like "#Dulhan wali feeling"
Twamev	2019	Men, Women's	Premium	EBO's	Men'sWomen's•Kurta setSaree•SherwaniLahenga•Indo-westernSkirt Top•SuitGown•AccessoriesAccessories	 Upscale consumer experience Cross-sell premium offering to Manyavar customers Priced between Manyavar & luxury boutique brands
Mebaz	2017 ²	Men, Women, Kids	Mid – Premium to Premium	EBO's	Men: Kurta, Indo-western, Sherwani, Jacket, Suit, Accessories Women: Lehenga, Saree, Suit, Kurti Kids: Lehenga, Gown, Frock, Kurta, Suit, Accessories	 South India focused regional brand; strong presence in AP & Telangana One-stop shop for ethnic celebration need of entire family Rich heritage brand with strong legacy
MANTHAN	2018 ³	Men	Value	MBOs, LFS, E- commerce	o Kurta	 Large blend of product designs at value prices Aims to cater to sizable number of mid-market weddings & other celebrations

Source: Crisil Report; *As of FY20 (latest available); Note: (1) Brand 'Manyavar' started operations via predecessor entity in 1999; (2) Brand 'Mebaz' was started in 2002 but was acquired by Company in 2017; (3.) Large scale operations commenced after refreshed launch in 2018;



Our Growth Strategy

Our Growth Strategy









Retail Expansion within and outside India



Up-selling and crossselling initiatives



Enhancement of brand appeal through targeted marketing initiatives



Significant potential and space for growth of our emerging brands



Disciplined approach towards acquisitions



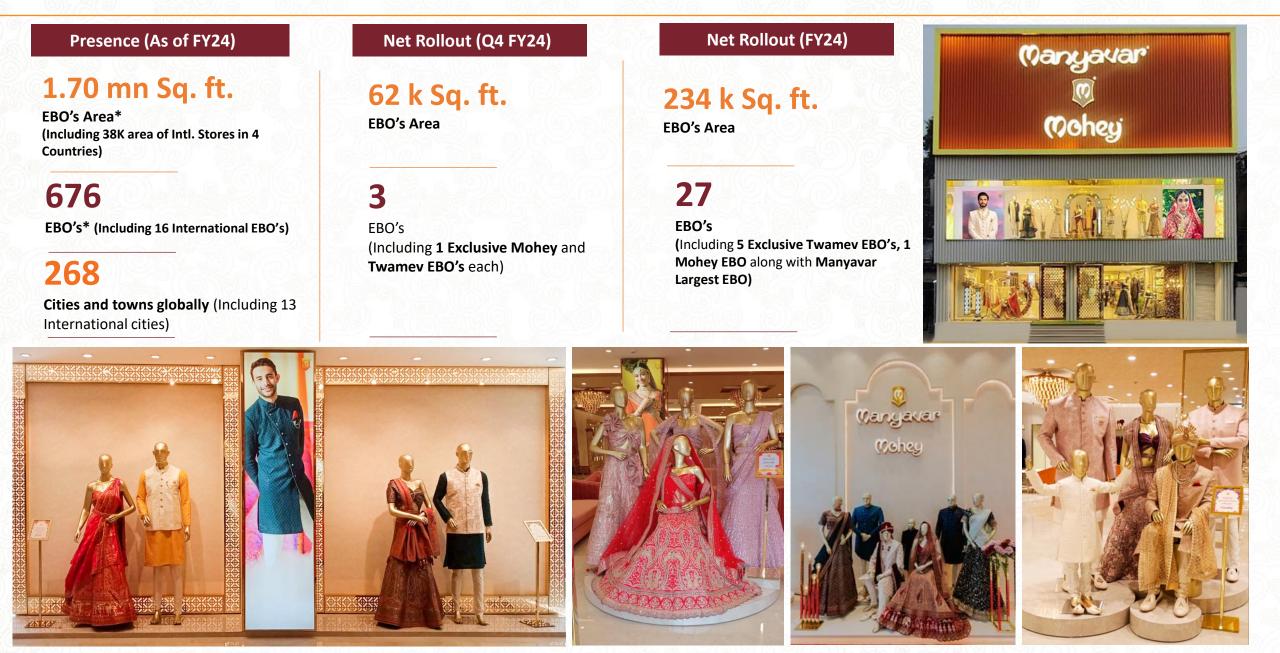
Q4 and FY24 Key Highlights, Update and Financial Performance

Company Key Performance Highlights

- In Q4 FY24, Company continued to expand its EBO's retail footprint presence by another 62 k sq. ft. net retail area and have successfully added approx. 2.34 Lacs sq. ft. EBO's net retail area in FY24;
- As of March 2024, total EBO's* retail presence stands at 1.70 mn sq. ft.;
- In Q4 FY24, Company successfully launched its first exclusive Mohey flagship EBO in Bengaluru city;
- In Q4 FY24, Company also opened another exclusive **EBO of Twamev** in Bengaluru city, aggregating to **5 exclusive Twamev EBO's in FY24**, in the cities of Bengaluru, New Delhi, Hyderabad and Pune respectively;
- Company opened its largest "World of Celebration" flagship store in Bengaluru having ~ 22 k sq. ft. retail area;
- In Q4 FY24, **Revenue from operations grew by +6.3 %** as compared to Q4 FY23;
- In Q4 FY24, **PAT grew by 6.4%** as compared Q4 FY23;
- Retail Sales (i.e, Sale of our Customers) grew by +5.9% in Q4FY24 as compared to Q4 FY23;
- Revenue from operations grew by +49.4% in FY24 as compared to pre covid period of FY20;
- **PAT grew by +75%** in FY24 as compared to pre covid period of FY20;
- In FY24, the Company reported robust Cash Conversion ratio (Operating Cashflow / PAT) of +81.4%**;
- In Q4 FY24, Company reported strong Gross Margin of approx. 67.1% and robust PAT margin of approx. 31.9%;
- During FY24, Company continued to report strong Gross Margin of approx. 67.2% and best in class PAT margin of approx. 30.3% along with healthy ROCE of 85.3%; Company had net Working Capital days of 88 days** in FY24;
- Company's performance in FY24 was severely impacted due to **significantly lower weddings nationally**, **muted consumer sentiments**, coupled with **higher base effect** of last year, post covid. However, the company have been able to effectively **maintain strong financial margins** and **profitability metrices**, reflecting resilient business fundamentals;

Note: 1. *EBO's include EBO SIS; ** Figures represented above are based upon internal management estimates and MIS; Note 2: All figures in relation to financial statements are based upon Consolidated financials;

Wide Pan-India Reach and Presence including International Markets



Note: 1.* Global EBO's Area and count including shop-in-shops (SIS); EBO' presence in 13 International Cities in 4 Countries of USA, UAE, Canada and U.K.














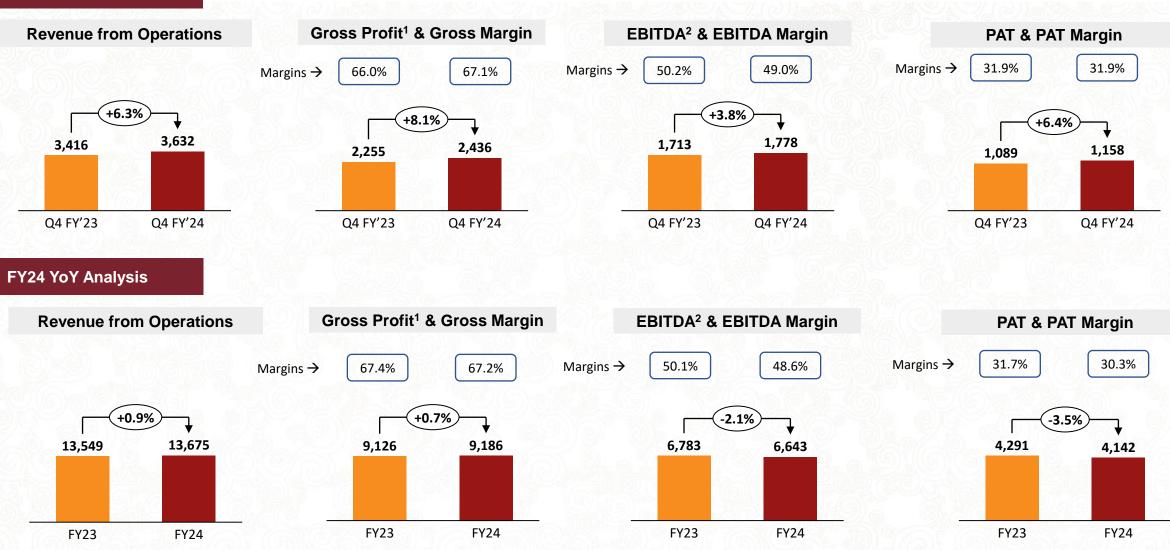


Exclusive Twamev Stores Launched



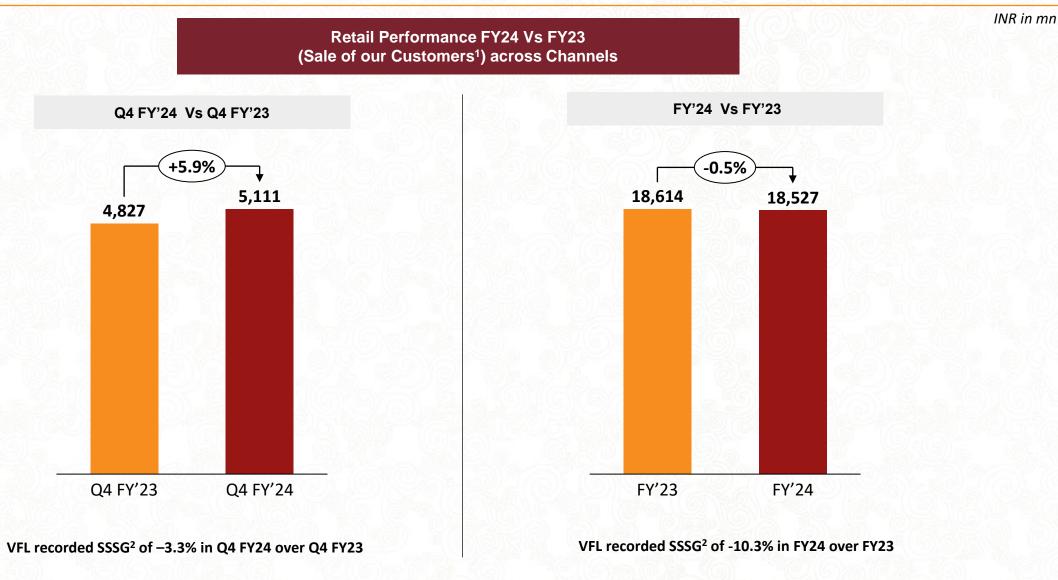
Key Financial Highlights (Consolidated)

Q4 FY24 YoY Analysis



Note: (1) Gross Profit = Revenue from Operations – Cost of Goods Sold; Cost of Goods Sold = Cost of Material Consumed + Changes in Inventories of finished goods, stock in trade & Work-in-progress + Purchase of stock-in-trade + Job Charges; Gross Margin = Gross Profit ÷ Revenue from Operations (2) Note for EBITDA = PBT + Finance cost + Depreciation - Interest Income - Dividend Income - Profit on sale of investments - Profit on fair valuation of investments carried at FVTPL;

Key Retail Performance Overview



Note: (1) Sales of our customers comprises of sales of products of our brands (a) made by our EBOs, LFSs and online channel customers, and (b) made by us to MBOs (including shop in - shops) and certain lateral e - commerce platforms customers at RSP; (2) SSSG stores for comparing with Q4 FY23 and FY23 includes stores open on or before 31st Mar' 2022 and running as on 31st Mar' 2024;

Profit and Loss Statement Q4 and FY24 (Consolidated)

VII

Profit for the period / year (V-VI)

Calls.	(C) [[C] [[C] [[C] [[C] [[C] [[C] [[C] [[Calls 102011				
		Quarter ended			Year ended	Year ended	
	Particulars	Mar 31, 2024 (Unaudited)	Dec 31, 2023 (Unaudited)	Mar 31, 2023 (Unaudited)	31-Mar-24 (Audited)	31-Mar-23	
						(Audited)	
Sr.no	Income:		10/(A)a7	NAL KAN	C Galage	36) · · · · · · · · · · · · · · · · · · ·	
310	Revenue from operations	3,632	4,745	3,416	13,675	13,549	
	Other income	241	155	134	697	402	
III	Total income (I + II)	3,873	4,899	3,551	14,372	13,952	
IV	Expenses:		- 나라가 말 수 있는 것	F=(00)7772	79262283		
680	Cost of materials consumed	T WEGNE		ULGN T	ANA UN	GNE CRUS	
	- Raw materials	378	358	306	1,292	1,436	
COL.	- Accessories & packing materials	44	45	45	157	191	
692	Purchases of stock-in-trade	649	730	566	2,057	2,281	
a) G	Changes in inventories of finished goods, stock-in-trade and work-in-progress	(71)	212	47	286	(389)	
23	Employee benefits expense	134	138	148	568	566	
10	Finance costs	132	112	84	445	315	
	Depreciation and amortisation expense	381	344	274	1,349	1,038	
en/ande	Other expenses	747	842	625	2,735	2,755	
NOT	Total expenses	2,394	2,780	2,096	8,888	8,193	
		1168828.04			DNON TAK		
V	Profit before tax (III-IV)	1,479	2,119	1,454	5,484	5,758	
VI	Tax expense:			97636			
2	- Current tax	349	524	348	1,318	1,445	
Q (- Deferred tax	(28)	18	18	24	23	

1,158

1,577

1,089

4,291

4,142


Consolidated Balance Sheet

Particulars	As at March 31, 2024 (Audited)	As at March 31, 2023 (Audited)
Assets		
Non-current assets		
Fixed Assets (Tangible and Intangibles)	2,368	2,416
Right-of-use assets	4,267	2,79
Capital work-in-progress	10 - 7 - 7 K SAM (- 10 - 7	20
Investments	3,549	1,694
Other non-current assets	986	1,362
Total non-current assets	11,170	8,282
Current assets		
Inventories	1,386	1,736
Trade receivables	5,645	4,734
Investments including Cash and bank Balance	6,260	6,277
Other current assets	626	630
Total current assets	13,918	13,378
Total assets	25,088	21,660
Equity and Liabilities		
Equity		
Equity share capital	243	243
Other equity	15,776	13,756
Total equity	16,019	13,999
Non-current liabilities		
Lease liabilities	3,266	1,958
Deposits	1,225	1,064
Deferred tax liabilities (net)	219	197
Other Liabilities & Provisions	630	475
Total non-current liabilities	5,340	3,69
Current liabilities		C RASSA
Lease liabilities	1,178	975
Trade payables	891	859
Other current liabilities	1,660	2,132
Total current liabilities	3,729	3,967
Total equity and liabilities	25,088	21,660

Consolidated Cash Flow Statement

Particulars	Year ended March 31, 2024	Year ended March 31, 2023
	(Audited)	(Audited)
Cash flow from operating activities		
Profit before tax	5,484	5,758
Operating profit before working capital changes	6,630	6,739
Movement in working capital	(498)	(569)
Cash generated from operations	6,132	6,170
Net income tax (paid)	(1,301)	(1,472)
Net cash generated from operating activities	4,831	4,698
Cash flow from investing activities		
Acquisition of property, plant and equipments, capital work in progress & intangible assets (including capital advances)	(40)	(45)
Proceeds from sale of property, plant and equipments (including advance received)	53	101
Net proceeds from sales / (purchase) of investments	(1,146)	(2,492)
Interest received	38	116
Net cash used in investing activities	(1,095)	(2,319)
Cash flow from financing activities		
Principal and Interest payment of Lease Liabilities	(1,460)	(1,115)
Dividend paid	(2,185)	(1,214)
Interest paid other than interest on lease liabilities	(2)	(3)
Proceeds from excercise of shares options	31	15
Net cash used in financing activities	(3,616)	(2,318)
Net increase in Cash and cash equivalents	120	61
Cash and cash equivalents at the beginning of the period	97	36
Cash and cash equivalents at the end of the period	217	97

Wedding: Launched Mohey 360° campaign with Kiara romancing product and styling advice by leading stylist Tanya Ghavri



TV and Digital Campaign




Digital Content Series

Wedding & Festive: Launched Vivaham collection with Ram Charan & Shobhita in South, along with festive campaigns



Wedding and Festivities: Launched Superstar Ram Charan with new collections promoted via 360 approach across India











Financial Summary

Long Track Record of Strong Growth Trajectory



Note: (1) Gross Profit = Revenue from Operations - Cost of Goods Sold; Cost of Goods Sold = Cost of Material Consumed + Changes in Inventories of finished goods, stock-in-trade & Work-in-progress + Purchase of stock-in-trade + Job Charges; Gross Margin = Gross Profit ÷ Revenue from Operations (2) Note for EBITDA = PBT + Finance cost + Depreciation - Interest Income - Dividend Income - Profit on sale of investments - Profit on fair valuation of investments carried at FVTPL; (3) ROCE = Numerator = PBT + Finance cost -(Interest income on fixed deposits, debentures + Profit on sale of investments + Profit on fair valuation of investments carried at FVTPL + Dividend income from mutual funds) Denominator = Net worth – (Current investment + Non current investment + Other bank balance)

28

Vedant Fashions Limited

Awards and Accolades



"India Retail Champions Award" RAI Category Apparel & Lifestyle category

"Most Admired Fashion Brand of the year: Men's Indian wear" Images Fashion Award



"Entrepreneur Of The Year" Consumer Products and Retail EY "India Retail Champions Award"

Apparel & Lifestyle category



"Dream Employer of the Year" World HRD Congress

"The Best of Bharat" Awards E4M Pride of India

"Most Admired Fashion Brand of the year: Men's Indian wear" Images Fashion Award



"Most Admired Retailer of the year Marketing and Advertising campaign" Mapic India

"Best Employer Branding Award" World HRD Congress and Stars Group



"Men's Indianwear" Images Excellence Award

"Retail Marketing Campaign of the Year #TaiyaarHokarAaiye" ET Now

"Excellence in Business Performance – Turnover between INR 300 Crore and 1,000 Crore" ET Bengal Corporate Award



"Retail Marketing Campaign of the Year" ET Now



"Transformational Contribution to Indian Apparel and Retail Industry" Ministry of Textiles and the Clothing Manufacturers Association of India

Times Business Award for "Best Men's Ethnic Wear Brand (East)" Times Group



"Most Admired Retailer of the Year Marketing & Promotions Campaign" Images Retail Award



"Most Admired Fashion Brand of the year: Men's Indian Wear" Images Fashion Award



"Highest Job Creator - above INR 300 crore to INR 1000 crore" ET Bengal Corporate Award



"National Retailer of the Year" 4th Annual Indian Retail & Indian eRetail Awards

"Excellence in Supply Chain Management & Fulfillment" Images Retail Tech Award



"Fastest Growing Company-maximum turnover INR 300 crore" ET Bengal Corporate Award

"Pioneer in Ethnic Retail Business" ABP News



"Iconic Men's Ethnic Brand" Central Icons



Term	Description
Company	Vedant Fashions Limited
Crisil Report	The report titled "Assessment of the apparel industry with a special focus on Indian wedding and celebration wear market in India" dated Sep-2021 as update by the addendum dated December 2021 prepared by CRISIL
EBO	Exclusive brand outlets of a brand or company
ERP	Enterprise resource planning system
Indian wedding & celebration wear	Apparel worn on special occasions such as weddings; close-knit family functions like puja, house warming, etc.; festivals such as Diwali, Eid, Holi and Rakshabandhan; and other events such as Independence Day and Republic Day
Indo-western	Combination of traditional Indian ethnic apparel & western wear
LFS	Large format stores
МВО	Multi-brand outlets
Men's ethnic wear or apparel	Apparel including Kurtas, Indo-westerns, Sherwanis, jackets & other accessories
OPBDIT	Operating profit before depreciation, interest & tax
Ready-to-wear	Apparel made for general market & sold through shops rather than made to order for an individual customer
RSP	Retail selling price
Sales of Customers	Includes sales of products of Company's brands (a) made by Company's EBOs, LFSs & online channel customers, & (b) made by Company to MBOs (including shop-in-shops) & certain lateral e-commerce platforms customers at RSP
SIS (Shop-in-shops)	An arrangement where a separate retail space is allocated in stores for retailing Company's products
Women's ethnic wear or apparel	Apparel such as lehengas, sarees & stitched suits



Vedant Fashions Limited CIN : L51311WB2002PLC094677 Investor Relations Team investor.relations@manyavar.com www.vedantfashions.com

INVESTOR RELATIONS ADVISORS :



orient capital Orient Capital (a division of Link Group)

Mr. Nikunj Jain +91 9769060608 nikunj.jain@linkintime.co.in Mr. Rajesh Agrawal +91 99674 91495 <u>rajesh.agrawal@linkintime.co.in</u>



Thank you